

### **Technical data sheet**

Spring return actuator for the operation of air dampers that perform safety functions (e.g. frost and smoke protection, hygiene, etc.) for building services installations

- For dampers up to approx. 0.4 m<sup>2</sup>
- Torque 2 Nm
- Nominal voltage AC/DC 24 V
- Control: Open-close



#### **Technical data**

Electrical data	Nominal voltage	AC 24 V, 50/60 Hz DC 24 V
	Nominal voltage range	AC 19.2 28.8 V DC 21.6 28.8 V
	Power consumption In operation At rest For wire sizing	2.5 W @ nominal torque 1.5 W 5 VA
	Connection	Cable 1 m, 2 x 0.75 mm <sup>2</sup>
Functional data	Torque Motor Spring return	Min. 2 Nm @ nominal voltage Min. 2 Nm
	Direction of rotation	Selected by mounting L / R
	Angle of rotation	Max. 95° 爻 (adjustable 37 100% 爻 with built-in mechanical stop)
	Running time Motor Spring return	< 75 s (0 2 Nm) < 25 s @ –20 50°C / max. 60s @ –30°C
	Sound power level Motor Spring return	Max. 50 dB (A) Approx. 62 dB (A)
	Service life	Min. 60'000 operations
	Position indication	Mechanical
Safety	Protection class	III Safety extra-low voltage
	Degree of protection	IP42 in any mounting position
	EMC	CE according to 89/336/EEC
	Mode of operation	Type 1.AA (to EN 60730-1)
	Overvoltage category	III
	Control pollution degree	3
	Ambient temperature range	–30 +50 °C
	Non-operating temperature	-40 +80°C
	Ambient humidity range	95% r.H., non-condensating (EN 60730-1)
	Maintenance	Maintenance-free
Dimensions / Weight	Dimensions	See «Dimensions» on page 2
	Weight	Approx. 600 g

#### Safety notes




- The spring return actuator is not allowed to be used outside the specified field of application, especially not in aircraft or any other form of air transport.
- Assembly must be carried out by trained personnel. Any legal regulations or regulations issued by authorities must be observed during assembly.
- The device may only be opened at the manufacturer's site. It does not contain any parts that can be replaced or repaired by the user.
- The cable must not be removed from the device.
- The device contains electrical and electronic components and is not allowed to be disposed of as household refuse. All locally valid regulations and requirements must be observed.



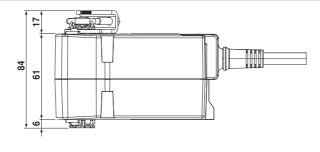
Product features			
Mode of operation	The actuator moves the damper to its normal working position while tensioning the return spring at the same time. If the power supply is interrupted, the energy stored in the spring moves the damper back to its safe position.		
Simple direct mounting	Simple direct mounting on the damper spindle with a universal spindle clamp. An antirotation device is supplied to prevent unwanted rotation of the whole unit.		
High functional reliability	The actuator is overload-proof, requires no limit switches and automatically stops when the end stop is reached.		

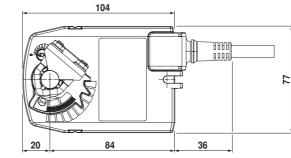
## **Electrical installation**



## Dimensions [mm]

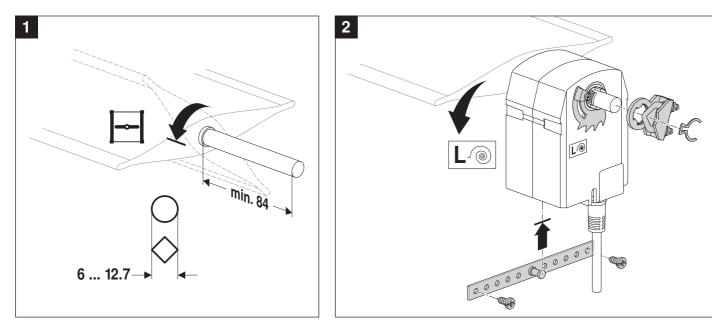
#### **Dimensional drawings**

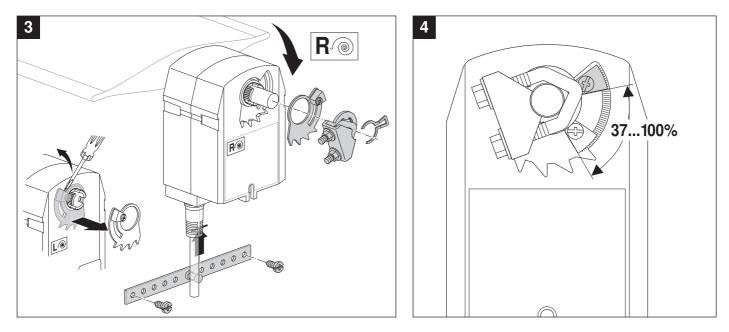


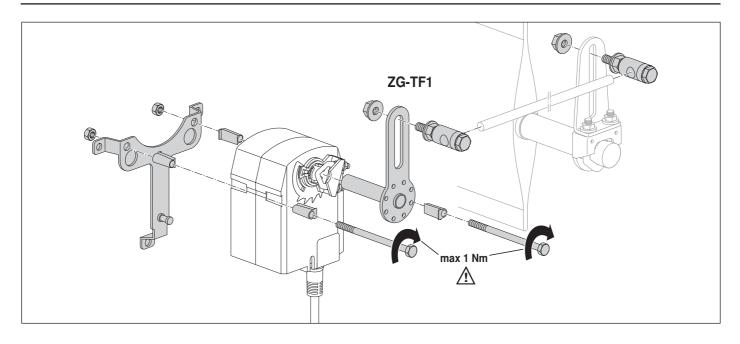












# BELIMO

