

Rotary actuator for 2-way and 3-way ball valves

- Torque 2 Nm
- Nominal voltage AC 230 V
- · Control Open-close



Technical data		
Electrical data	Nominal voltage	AC 230 V, 50 Hz
	Power supply range	AC 207 253 V
	Power consumption Operation	1 W @ nominal torque
	Dimensioning	1 VA
	Connection	Cable 1 m, 3 x 0.75 mm2
	Parallel operation	Yes
Functional data	Torque (nominal torque)	Min. 2 Nm @ nominal voltage
	Manual override	Temporary gear latch
	Running time	35 s / 90° <i>◄</i>
	Noise level	Max. 45 dB (A)
	Position indication	Mechanical
Safety	Protection class	II Totally insulated □
	Degree of protection	IP40
	EMC	CE acc. to 89/336/EEC
	Low-voltage directive	CE acc. to 73/23/EEC
	Mode of operation	Type 1 (acc. to EN 60730-1)
	Rated impulse voltage	4 kV (acc. to EN 60730-1)
	Control pollution degree	3 (acc. to EN 60730-1)
	Ambient temperature	−7 +50°C
	Medium temperature	+5 +100°C (in ball valve)
	Medium temperature with R4DK ball valve	+5 +130°C (in ball valve)
	Non-operating temperature	−40 +80°C
	Ambient humidity range	95% r.h., non-condensating (EN 60730-1)
	Maintenance	Maintenance-free
Dimensions / Weight	Dimensions	See «Dimensions» on page 2
	Weight	Approx. 400 g (without ball valve)

Safety notes



- The actuator has been designed for use in stationary heating, ventilation and air conditioning systems and is not allowed to be used outside the specified field of application, especially in aircraft or in any other airborne means of transport.
- · Caution: Power supply voltage!
- It may only be installed by suitably trained personnel.
 Any legal regulations or regulations issued by authorities must be observed during assembly.
- The actuator is to be protected against moisture. It is not suitable for outdoor applications.
- The correct functioning of the strain relief for the cable is to be checked in the actuator housing.
- The installer must check for correct principle of operation after installation.
- The device may only be opened at the manufacturer's site. It does not contain any parts that can be replaced or repaired by the user.
- The device contains electrical and electronic components and is not allowed to be disposed
 of as household refuse. All locally valid regulations and requirements must be observed.



Product features

Simple direct mounting Simple direct mounting on the ball valve with only one screw. The mounting position in relation to

Manual operation with lever possible (the gearing is disengaged for as long as the self-resetting Manual override

lever is pressed).

Refer to the valve documentation for suitable valves, their permitted media temperatures and Combination valve actuators

closing pressures.

Electrical installation

• Caution: Power supply voltage!

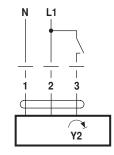
Note performance data for supply.

Information

Wiring diagrams

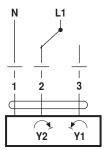
• Parallel connection of other actuators possible.

Open-close control (1-wire)



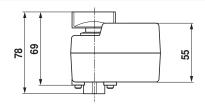
Rotary Rotary valve actuator Y2 A - AB = 0%

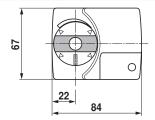
Open-close control (2-wire)



Dimensions [mm]

Dimensional drawings





General information

· The actuator switches off for seven seconds in the case of blocking, then attempts to restart. If the blocked condition persists, the actuator attempts to restart once every two minutes a total of 15 times and subsequently once every two hours.

Further documentation

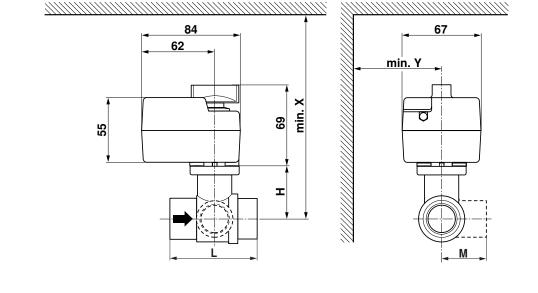
- · The complete range of water solutions
- Data sheets for ball valves
- · Installation instructions for actuators or ball valves, respectively
- · Notes for project planning (hydraulic characteristic curves and circuits, installation regulations, commissioning, maintenance, etc.)

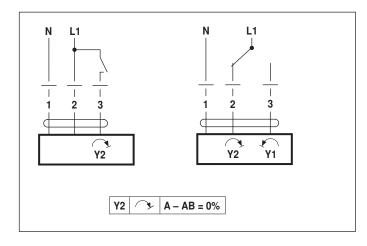
BELIMO°



(€

71098-00001.B



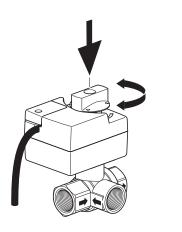


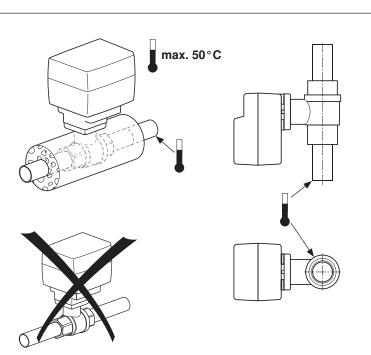
	\rightarrow	°C	DN		Rp	G	PN	mm				
											TRY	′230
		max.	mm	"	"	"		L	Н	M	Х	Υ
R2	R3	100	15	1/2	1/2			67	45	39	184	75
R4	R5	100	15	1/2		1		74	44	38	183	75
R6R	R7R	100	15	1/2			6	101.5	45	73	184	80
R4DK		130	10	3/8		3/4		65	38	13	177	75



AC 230 V

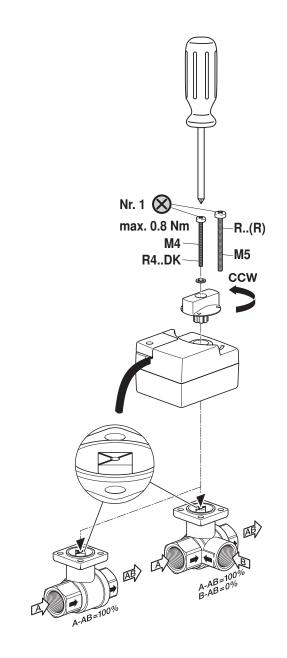


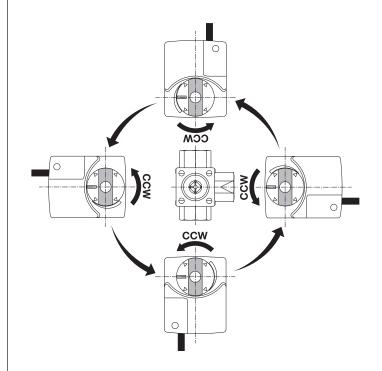


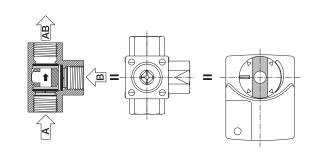




	R2	R3	max. 100°C
	R4	R5	max. 100°C
	R6R	R7R	max. 100°C
	R4DK		max. 130°C









AC 230 V



www.belimo.com